ACCURATE

LOCK & HARDWARE

AMERICAN CRAFTED SINCE 1972

2011PDP SPRING LOADED EDGE PULL

2011PDP SPRING LOADED EDGE PULL TECHNICAL DETAILS

PUSH BUTTON PROJECTS PULL

CASE: Heavy gauge, wrought (11/16" thick)

PULL: ½" thick. 1 3/16" throw

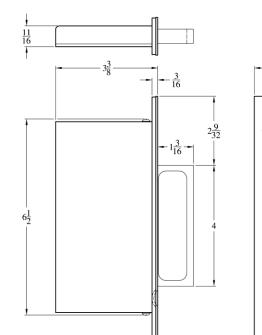
ARMOR FRONT: Wrought brass, bronze, or stainless steel

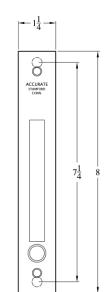
Suggested trim for inside and outside: A2002B, O2002B, N2002B, or S2002B

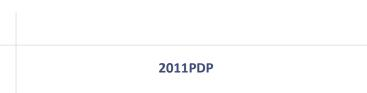
Similar to the 2002CPDP but with larger bale for easier grasp

For door stiles 3 ³/₄" wide and up.









Available as SilentPac™ 2011PDP-Q Pocket Door Pull featuring a quiet, slow release edge pull.

ACCURATE LOCK & HARDWARE MANUFACTURERS OF CUSTOM LOCKS AND ARCHITECTURAL HARDWARE

1 Annie Place | Stamford, CT 06902

P: 203.348.8865F: 203.348.5234E: sales@accuratelockandhardware.com

www.accuratelockandhardware.com

AMERICAN CRAFTE