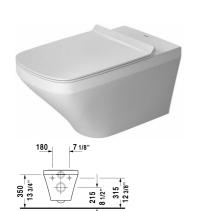
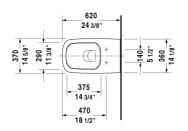
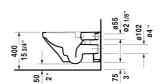


PODURAVIT









Toilet wall-mounted Duravit Rimless®	Dimension	Weight	Order number
rimless, washdown model, Durafix included, cUPC® listed*			
Colors			
00 White 20 HygieneGlaze (an antibacterial ceramic glaze that provides almost indefinite effectiveness)			
Variant			
1.6/0.8 gpf	14 5/8" X 24 3/8" Inch	62.4 lb	25420992
Infobox			
* Complies with following standards: ASME A112.19.2/CSA B45.1 fixation is included, In-wall tank & carrier and actuator plate rec mounted toilet is ADA compliant, when installed with a seat heig	uired for installation / R	lefer to page XXX, Wall-	
Sanitary ceramics with the special WonderGliss surface finish wi time to come. When ordering WonderGliss please add a "1" as eleventh digit to		active-looking for a long	
Sigma 01 flush plate, dual flush for toilets, White	9 5/8" x 6 1/2" Inch		115770
Geberit carrier for toilets	19 3/4" x 3 1/8" Inch	37.5 lb	111798
Geberit in-wall tank and carrier for toilets, width 19 3/4", depth 5 1/2", height (adjustable) 43" - 47"	19 3/4" x 5 1/2" Inch	40.8 lb	111335
Noise reduction gasket for wall-mounted toilet		0.7 lb	005064
Suitable products			
Toilet seat and cover removable, elongated, hinges stainless steel, without slow close,			006051



DuraStyle Toilet wall-mounted Duravit Rimless $\& \ \, \mathring{a} \, \, \# \, 254209..92$

|< 14 5/8" X 24 3/8" Inch >|

Toilet seat and cover removable, elongated, hinges stainless steel, with slow close,	006059

All drawings contain the necessary measurements which are subject to standard tolerances. They are stated in inch & mm and are non-binding. Exact measurements, in particular for customized installation scenarios, can only be taken from the finished ceramic piece.