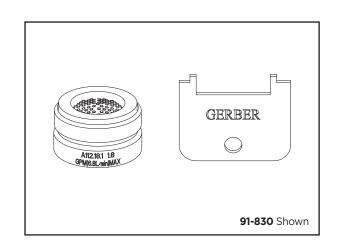


1.75 **GPM**

Features:

- Flow rate at 1.75 gallon per minute
- Aerated flow pattern
- Female or male thread available
- · Wrench included
- Insert provided by neoperl
- Laser etched "A112.18.1M, 1.75 GPM / 6.6 LPM Max"
- Pressure compensating between 20 psi and 80 psi

• Chrome or brushed nickel (same as SS)or oil rubbed bronze finish available



Standards & Certifications:

ASME A112.18.1M

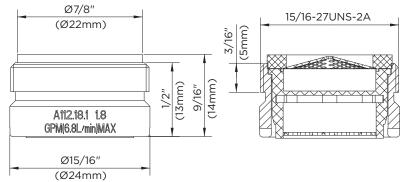
Catalog Numbers:

91-830	1.75GPM, Reg, Male, Aerated	
91-833	1.75GPM, Jr, Female, Aerated	
91-842	1.75GPM, Reg, Male, VP, Aerated	
91-843	1.75GPM, Reg, Female, VP, Aerated	

91-837 1.75GPM, Reg, Female, Aerated

91-838 1.75GPM, Male, Aerated for Brianne series

91-841 1.75GPM Insert, Aerated, Brianne Kitchen Pull Out

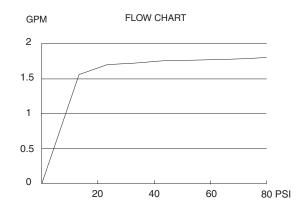


Prefixes Available:

None

Suffixes Available:

None



Job Name
Date
Model Specified
Quantity
Customer
Contractor
Architect/engineer

Gerber Toll Free Technical Support: 888-648-6466 www.gerberonline.com