

PRODUCT DESCRIPTION:

Adjustable feet Transitional style 5 days

Gloss finish resistant to stains and discoloration Acrylic thermoformed and reinforced with fiberglass

WATER CAPACITY:	IMMERSION:
79 gallons	16 1/4 po

BOX SIZE:

74" x 36 1/2" x 24 1/2"

NET WEIGHT:	GROSS WEIGHT:

84 lbs 65 lbs

GENERAL OPTIONS	
Acrylic Colors: White	Standard
Biscuit*, Bone* (Allow 3 weeks delivery) Others*: (Allow 6 to 8 weeks delivery)	
Chromotherapy 1 light (Specify trim color)	17.99999.0000.00
Chromotherapy 2 lights (Specify trim color)	17.99999.0001.00
Chromotherapy 4 lights (Specify trim color)	17.99999.0002.00
Handle (1) (centered overflow's opposite side)	95.7077.106.XX
D105 Waste (20") Chrome	62.4020.102.60
Gel Neck Pillow (12"x 4 1/4 x 1 1/4")	18.6000.100.20
Ravola** (Specify control color)	

Rayola** (Specify control color)

WHIRLPOOL OPTIONS

A bathtub fitted with back jets may cause the pump to protrude by +/- 3" from the overall dimension.

Pump is located behind seat (right side)

Whirlpool Jet finish: White, Biscuit, Bone, Chrome Standard

110v Inline Heater (1)

MASS-AIR/ACTIV-AIR OPTIONS

Mass-Air Jet finish: White/Chrome Standard

Biscuit/Chrome Bone/Chrome **Others:** Chrome/Chrome

Activ-Air Jet finish: Chrome, White, Biscuit, Bone Standard Blower Hose extension 72" 95.5013.167.00 95.5013.168.00 Blower Hose extension 96" 95.3012.101.00 144" Extension cord

An extension cord and blower hose extension are necessary when the blower is located more than 2' from the electronic control, not available on whirlpool combos.



Bathtub only

REV3672



Whirlpool

REV3672T

Included: 6 turbo jets, 10 micro-rotating back jets, 13 A pump, two diverter valves and electronic control.



Mass-Air

REV3672M

Included: 21 (11-10) injectors, Optima blower 750W (1 1/2 h.p.) with 300W heating element and backlit electronic control.



Activ-Air

REV3672A

Included: 48 micro-jets, Optima blower 750W (1 1/2 h.p.) with 300W heating element and backlit electronic control.



Mass-Air/Whirlpool Combo

REV3672C

Included: 6 turbo jets, 10 micro-rotating back jets, 11 Mass-Air injectors, 13 A pump, Optima blower 750W (1 ½ h.p.) with 300W heating element, two diverter valves and backlit electronic control.



Activ-Air/Whirlpool Combo REV3672CA

Included: 6 turbo jets, 10 micro-rotating back jets, 38 Activ-Air micro-jets, 13 A pump, Optima blower 750W (1 ½ h.p.) with 300W heating

element, two diverter valves and backlit electronic control.



Mass-Air/Activ-Air Combo REV3672CMA

Included: 48 Activ-Air micro-jets, 11 Mass-Airinjectors, two Optima blowers 750W (1 1/2 h.p.) with

300W heating element and backlit electronic control.



Activ-Air/Mass-Air/Whirlpool Combo REV3672TAM

Included: 6 turbo jets, 10 micro-rotating back jets, 38 Activ-Air micro-jets, 11 Mass-Air injectors, 13 A pump, two Optima blowers 750W (1 ½ h.p.) with 300W heating element, two diverter valves and backlit electronic control.



CAN / CSA.B45.5





First manufacturer of bathroom products in North America to be certified ecoresponsible.





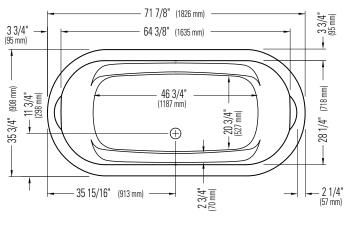
^{*}Customized products, non cancellable, non returnable.

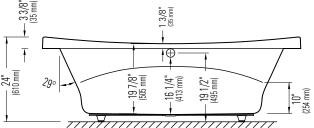
^{**}Not available with a neck pillow

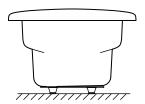


REVELATION 3672

Bathtub







produitsneptune.com 09-2017

 $^{^*\}mbox{A}$ bathtub fitted with back jets can cause the pump to protrude by approximately 3" from the overall dimension.

^{**}All dimensions are approximate and subject to change without notice. Please refer to the installation guide before beginning the installation