

FEATURES:

- All brass construction
- Independent corner valves
- Includes soft touch drain w/overflow: P/N 18.11.052
- 1/4-turn ceramic disc valve cartridge.
- Available in all finishes. Warranty varies according to finish selection.
- Certified to meet or exceed the following codes and standards: ASME A112.18.1/CSAB 125.1-2012



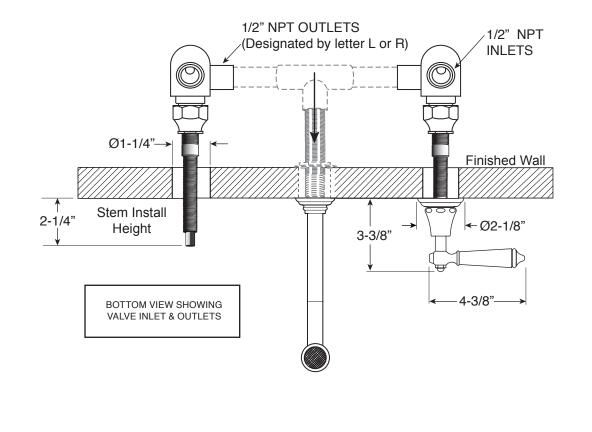
Series 350

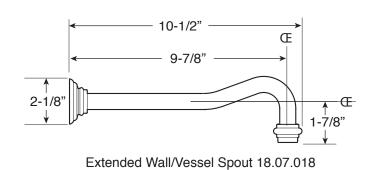
Wall/Vessel Lavatory Set

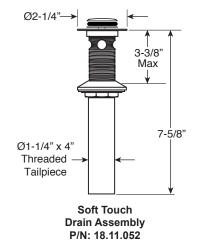
1.355707S (1.355707ST - Trim Only)

Orleans Handle

16 pt.







Note: Measurements are subject to change. No responsibility is assumed for use of superseded or voided pages.